What's in the collection?

In each box you will find:

- Teacher's Guide

- 6 copies 40 full-colour student cards

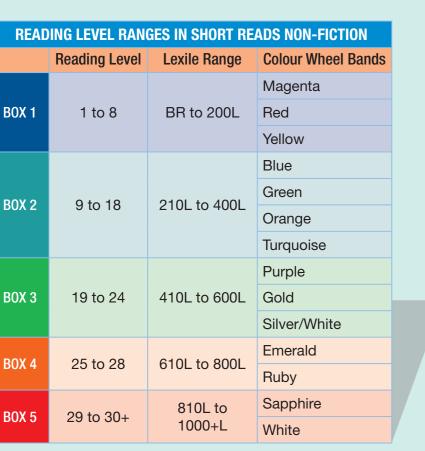












CONTACT US

p: 1800 649 408 | e: scholastic_education@scholastic.com.au | www.shortreads.scholastic.com.au

Short Reads Non-Fiction Copyright © 2016 by Scholastic Inc. Adapted by Scholastic Australia and Scholastic UK from Guided Reading Program: Short Reads, Scholastic Inc. © 2014 All rights reserved. No part of this publication may be reproduced in whole or in part, or stored in a retrieval system, or transmitted in any way or form or by any means, electronic, mechanical, photocopying, recording, or otherwise without written permission of the publisher.


Images: Repurposing Card: TM $^{\circ}$ & $^{\odot}$ Scholastic Inc. All rights reserved. Photos: side1tl: $^{\odot}$ ruprasert/Shutterstock, tyres: © sunsetman/Shutterstock, paper rolls: © Mona Makela/Shutterstock bin: © Goritza/Shutterstock, cup: © Kelly Marken/Shutterstock, jeans rope: © SunCity/Shutterstock. broken phone: © Tyler Love from San Francisco, United States/ via Wikimedia. Loose images on Repurposing poster: spider © Catherinette Rings Steampunk (Daniel Proulx)/via Wikimedia Commoi newspaper seedling © snowmentality/via flickr.com, metal clip © freevector/via vecteezy.com. Text type poster: saffron rice dish ${}^{\odot}$ Koako/Wikimedia, Paper Bag Puppet ${}^{\odot}$ Emily Teresa

■ SCHOLASTIC



several times for different purposes. Clear steps guide you efficiently through re-reading the text

Process



the Teacher's ni bearqs ageq -əlduob əno no clearly displayed each card is preparation for All your lesson

Teacher's Guide Lesson Notes

Short Reads in the Classroom



SHORT Non-fiction



SHORT TEXTS DEEP READING

Short texts for all reading abilities, with close reading activities to develop deep comprehension.

■SCHOLASTIC



comprehend text, analyse, synthesise and critically for struggling and advanced readers. They learn to Extensive research reveals close reading improves proficiency

choices, structure, organisation and features. understanding of text meaning, author's purpose and language Close reading is the targeted re-reading of texts, enabling a deep

Close Reading

Each card has an online comprehension quiz (for users of Literacy Pro only).

endependent reading

To gnitinw ballabom

small group reading,

different text types, and

Teachers can use the cards for:

Flexible

report and essay writing required for advanced These are critical skills

about the text. it, and then write an opinion down information, reorganise teach students to break The writing tasks progressively

Skills

responses to the text. discussion and writing

deep questioning, peer

reading, teacher-directed

Reliable

solo sbuloni ssupindos 🗖

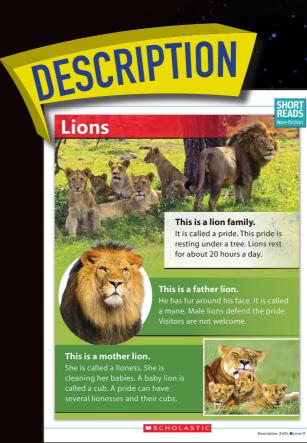
a concise 20-30 minute teacher's guide outline The activities in the

a compact, effective way. research-proven techniques in Every lesson uses a range of

for small group work. in length, making them great The cards are manageable

Short

What makes Short Reads different?




To describe (using facts):

- •a person
- •a place
- •a thing or •a phenomenon.

Non-fiction

To present information about different sides of an issue or topic.





To tell how or why things occur.



To teach how something is done.

To retell events



MFORMATIVE TEXTS

REPORT

PERSUASIVE

To persuade the reader for or against a point of view.





To respond to a visual, written or performed work.

To classify and give factual information about:

- •a person
- •a place
- •a thing or
- •a phenomenon.


■ SCHOLASTIC

Repurposing rejigged.indd

SHORT

w do you start v! Before you th the bin, stop a





in this picture. How is it unusual?
This furniture uses old plastic crates in a new way. They once held milk cartons. Now they are tables and chairs!
When we use old things in new ways it's called repurposing.

Give it to someone


M ® & © Scholastic Inc. All rights reserved. Photos: side1tl: © SOCIALisBETTER /via Wikimedia , water bottle: © johnbraid/Shutterstock, gumboots: © warin yuprasert/Shutterstock, tyres: © sunsetman/Shutterstock, paper rolls: © Mona Makela/ Shutterstock; side 2 case: © Kris Black/Shutterstock, tins: © ajt/Shutterstock, thinking boy: © SergiyN/Shutterstock, bin: © Goritza/Shutterstock, cup: © Kelly Marken/Shutterstock, jeans rope: © SunCity/Shutterstock, broken phone: © Tyler Love from San

Why should we repurpose?

Many of us already use recycling bins. We're careful not to waste things. So why should we bother finding new ways to use old things?

- Some old things can't be put in recycling bins, but they can be used in new ways.
- Repurposing can save you money
- It can be fun.
- It's a creative way to recycle.
- Repurposing is good for the environment.





■ SCHOLASTIC

PREPARE & READ

- What is repurposing and why is it important?
- Discuss the "purpose" of a cup
- Discuss what repurposing mig Ask students to read the card.

READ CLOSELY

VOCABULARY/TEXT FEATURE
Look carefully at the title. What do the different letters look like they have been made from? How does this help you understand the meaning of the word?

Look at the way the writing is shown on the front of the card. Why was some of the information grouped together in a white box? How is this information different from the information under the heading? Why did the author use italics for some of

Why do you think the author didn't label the photos on the front of the card? Look closely at the photos. Can you recognise some of the things that have been reused? DRAW CONCLUSIONS

Does the author think repurposing is a good thing to do? How do you know this? Where in the magazine article does the author give reasons to repurpose?

Look at the flowchart on the back page. How is the chart meant to be used? What is similar about the sentences inside the diamond shapes? Where do you find the answers to each of these questions?

PHOTOS AND TEXT
Find the photo of a mosaic. After reading the text and looking at the photo what do you think a mosaic is and how it is made?

DISCUSS

- jumper roken zi e flowchart on the back of the lat you could do with either: a per that is too small, or a pend of the mug with a
- Could some once? things in your
- school or encourage

WRITE

Draw a poster that tells peop why they should repurpose.
Use facts from the card on your poster. (Information/ people

e two sentences to explain repurposing can save repurp information your answer.



Repurposing rejigged.indd 2